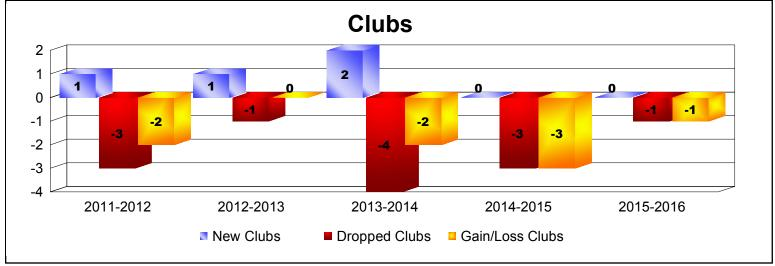
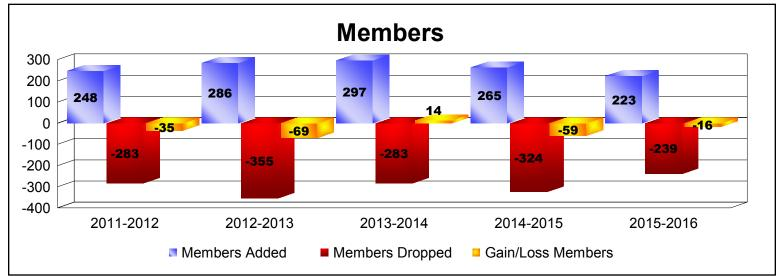
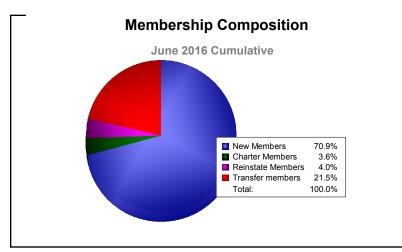
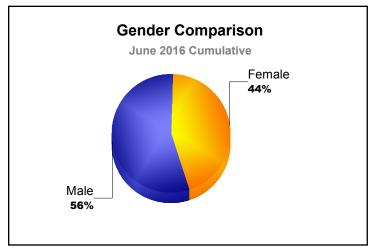
District 35 I As of June 2016 Cumulative

Year	New Clubs	Dropped Clubs	Gain/ Loss Clubs	New Members	Charter Members	Reinstate Members	Transfer Members	Total Member Added	Total Members Dropped	Gain/ Loss Members
2011-2012	1	-3	-2	164	32	20	32	248	-283	-35
2012-2013	1	-1	0	147	98	10	31	286	-355	-69
2013-2014	2	-4	-2	200	55	16	26	297	-283	14
2014-2015	0	-3	-3	201	3	26	35	265	-324	-59
2015-2016	0	-1	-1	158	8	9	48	223	-239	-16
Average	1	-2	-2	174	39	16	34	264	-297	-33









MBR0065 Page 1 of 1 9/15/2016 10:44:37AM